CorelDRAW 6 for Windows '95: White Paper

Corporate Profile: Corel Corporation

Corel Corporation designs, develops, manufactures, markets and supports software for the personal computer industry. Corporate headquarters are in Ottawa, Canada. Corel Corporation, founded in 1985, is the largest software developer in Canada and ranks in the top 10 worldwide. The company is a world leader in the graphics market, dominating with 91% of the illustration market in the US (Windows-based applications.)

Corel Corporation is recognized internationally as an award-winning developer and marketer of PC graphics and SCSI software. CorelDRAW, Corel's industry-leading graphics software, is available in 17 languages and has to date won over 200 international awards from major trade publications.

Corel ships its products through a network of more than 140 distributors in 60 countries worldwide. Corel Corporation is a pioneer in CD-ROM technology and a premier supplier of software on CD-ROM.

CorelDRAW History

Corel introduced the first version of CorelDRAW in January of 1989. This first release quickly established a niche in the illustration market and had secured a leading position by 1991. Corel then began an innovative marketing strategy for its popular graphics program. Under the guidance of Dr. Michael Cowpland, the development cycle was shortened to twelve months in order to establish an edge over other industry competitors whose development cycles traditionally ranged between eighteen and twenty-four months.

As successive versions of CorelDRAW appeared and the product began to evolve into a comprehensive graphics suite, Corel decided to market several versions at various pricepoints in order to appeal to a wider range of consumers. This strategy proved highly successful and helped increase Corel's market share. Corel also enhanced this approach by localizing the product in several different countries. Today, there are 17 different language versions of CorelDRAW available worldwide. In 1995-96, Corel will market four separate versions of its CorelDRAW graphics software suite.

Prices quoted below are for the CD-ROM versions of the product only.

CorelDRAW 3 for Windows 3.x \$99 US

CorelDRAW 4 for Windows 3.x \$199 US

CorelDRAW 5 for Windows 3.x \$695 US

CorelDRAW 6 for Windows '95 \$695 US

Users will be able to upgrade to CorelDRAW 6 from all other existing 16-bit versions. CorelDRAW 5 users may upgrade to CorelDRAW 6 for \$249 US, while CorelDRAW 3 and 4 users may upgrade for \$425 US.

A working model of CorelDRAW 6 and corporate license pricing is also available. Please contact Corel Customer Service at 1-800-772-6735 (US) or 1-800-394-3729 (Canada) for further information.

Corel will also release a standalone version of the Corel PHOTO-PAINT module that is included in the CorelDRAW 6 box. This standalone application will be available in Q4 1995.

Where's VENTURA?

Corel VENTURA has evolved into a powerful and full-featured standalone desktop publishing application. Consequently, Corel has decided not to include the VENTURA module in the CorelDRAW 6 box. Corel VENTURA 6 will only be offered as a separate standalone application. It will be designed to meet all user's publishing needs and should be available by November of 1995. It will include full SGML capabilities.

CorelDRAW 6 and Windows 95

Windows 95 is a powerful new 32-bit operating system from Microsoft that builds upon the features and capabilities of Windows 3.1 and Windows for Workgroups. CorelDRAW 6 will carry the Windows 95 logo as a signal to customers that the product is compatible with and has been designed to deliver all the benefits and functionality of Windows 95.

The CorelDRAW 6 development team had to meet the following criteria in order for CorelDRAW 6 to be deemed a true Windows 95 application and merit using the Windows 95 logo.

32-bit windows-based application with improved multi-tasking and robustness

Feature enhanced user interface for Windows 95

Include support for long filenames, automated installation and uninstall capabilities

Include support for OLE component software technology to help increase efficiency across applications through features such as OLE drag and drop

Include support for NT

Corel's implementation of CorelDRAW 6 has maximized the benefits of this new 32-bit environment by taking the Windows 95 basic requirements and expanding their functionality within the five modules included in the box.

The development team took Microsoft's paradigms and adapted them to fit the needs of CorelDRAW 6. Their aim was to provide ultimate configurability for users in a 32-bit environment. CorelDRAW 6 users gain increased speed, new product functionality and higher accuracy, as well as increased productivity. The user interface for all five modules has a consistent, streamlined, three-dimensional look that is completely customizable andthe preemptive multi-tasking architecture lets multiple applications and functions run more smoothly.

With the release of CorelDRAW 6, Corel Corporation continues to set new standards as the most exciting, value-packed graphics and publishing software available in the world!

Development Goals for CorelDRAW 6

Port to Windows 32-bit environment

Create a consistent and streamlined user interface across all CorelDRAW applications

Faster Output, Redraw, Open and Save

More precision and accuracy

Add powerful new drawing and photo retouching tools, new tools, new brushes, AVI editing

Add 3D modeling, rendering and animation

Add an industry-leading presentation application

Higher productivity through ease-of-use, Wizards and Tutor Notes

CorelDRAW 6 for Windows 95

Five full-featured applications

CorelDRAW— a comprehensive vector-based drawing application

Corel PHOTO-PAINT — a powerful paint and photo retouching application

Corel PRESENTS — a business and multimedia presentation application

CorelDREAM 3D — a 3D modeling and rendering application

Corel MOTION 3D — an animation application used to create broadcast-quality flying logos and movies

Nine utilities

CorelDEPTH — a 3D logo creation application

Corel Multimedia Manager — a utility used to manage and manipulate files visually in an album metaphor

Corel OCR-TRACE — an optical character recognition and raster to vector conversion application

Corel CAPTURE — a utility to capture all or custom areas of a screen

Corel FONT MASTER — a complete font management program

Corel PRESENTS Runtime Player — a utility for distributing presentations created with Corel PRESENTS

Corel SCRIPT — an OLE 2.0 scripting language used to create add-on utilities for CorelDRAW 6

Corel SCRIPT Dialog Editor — a utility used to create dialogs to be used in conjunction with CorelSCRIPT

CorelMEMO — an OLE 2 compliant utility that may be used to create notes to accompany drawings or documents.

Added Value

25,000+ clipart images and symbols

1000+ TrueType and Type 1 fonts

1000+ photos

750+3D models

50 CorelDRAW templates

300+ full-colored bitmap textures

125+ natural media brushes for Corel PHOTO-PAINT

260+ video clips

1500+ actors, props and sounds

100+ floating objects

80+ chart types

200+ chart samples

300+ presentation backgrounds

50 presentation templates

System Requirements

486 (486 DX2 66 Mhz or higher recommended)

8 Mb RAM (16 Mb recommended)

CD-ROM player (double speed recommended)

Mouse or tablet

VGA display (800 x 600 pixels, 256 colors or higher recommended)

Windows 95

CorelDRAW 6

CorelDRAW 6 is a vector-based illustration and page layout application with extensive text handling and precision-drawing features. Powerful illustration tools and easy-to-use special effects make CorelDRAW 6 the ideal program for creating virtually any design project—from logos and product packaging to technical illustrations and advertisements. The drawing precision to 0.1 of a micron and the new maximum page size of 150 by 150 feet (45 x 45 meters), make CorelDRAW 6 the perfect technical design application, while the easy-to-apply special effects and new tools, help decrease the learning curve and increase the level of enjoyment for beginners.

Corel PHOTO-PAINT 6

Corel PHOTO-PAINT 6 is a powerful paint and photo-retouching application that features numerous image enhancing filters for improving the quality of scanned images, plus special effects filters that dramatically alter the appearance of images. Users may work with natural media brushes to create artistic effects that mirror the process of painting on textured paper, or they may use numerous third party filters such as Zig-Zap and Watercolor to transform the look of their image. Users may also open AVI files, edit them frame by frame and then save them back to the AVI format as a movie.

CorelDREAM 3D

CorelDREAM 3D is based on the popular Ray Dream Designer application with an updated Windows 95 interface. It allows users to easily create 3D illustrations with the predefined 3D models and 300+ surface textures. The application's sophisticated ray tracing technology lets users render 3D models and photo-realistic images quickly and easily.

Corel PRESENTS

Corel PRESENTS is a powerful new presentation package that includes charting, professionally designed templates and backgrounds, and the ability to insert animation files in a presentation. Corel PRESENTS features more than 1500 animated actors, props and sounds. Users may manipulate any of the 1000+ photos or 25,000+ clipart images included in CorelDRAW 6 as a part of a presentation. Built-in Wizards are accessible to guide users step-by-step through the process of creating and managing presentations.

Corel MOTION 3D

Corel MOTION 3D is an application that is used to animate 3D objects and text. Users may create flying logos and movies by transforming an illustration from CorelDRAW into dramatic moving images. Movies are created by adding backdrops, camera motions, animated props and lights. Special effects such as 3D object morphing and fog may also be added to any movie.

CorelDEPTH

CorelDEPTH is a utility that facilitates the creation of 3D logos and text. Wizards are readily available to walk users step-by-step through the process of choosing the depth, rotation, angle, color and lighting effects for their design. Users may select any of the 1000+ TrueType or Adobe Type 1 fonts that are included with CorelDRAW 6 or they may import artwork from the most popular Windows drawing programs. With CorelDEPTH, 3D effects may be rendered in seconds. Once finished, users may import their work into CorelDRAW or other applications such as Corel PRESENTS.

Corel MULTIMEDIA MANAGER

Corel MULTIMEDIA MANAGER is a utility that supports OLE 2.0 and helps manage all the data in your computer. Data that is organized into albums may be found, sorted, viewed and edited in the Corel MULTIMEDIA MANAGER album view. To create a customized album, users simply drag and drop files from the drive window to the album window. Users may search for files by their properties including filename, description, link, data type, keywords, notes and thumbnail characteristics. Files may be sorted by name, size, date and type or modified with the help of Mini-Editors that provide basic image editing capabilities. The Corel MULTIMEDIA MANAGER utility may also be used to scan to any TWAIN-compliant scanner and allows users to present simple slide shows or print batches of files.

Corel OCR-TRACE

Corel OCR-TRACE is an application which converts bitmap images from scanners and paint programs into vector graphic images that may be edited in CorelDRAW 6. Corel OCR-TRACE's Optical Character Recognition (OCR) function extracts text that is editable in any word processor. Users may trace over bitmapped images that are acquired by scanning with Corel OCR-TRACE or imported from another application, and then apply one of several tracing methods such as outline, centerline, woodcut or silhouette. Corel OCR-TRACE can trace black and white or full color images and forms. Easy-to-use Windows 95 features allow for simultaneous batch printing, multi-page and multi-threaded tracing.

Corel CAPTURE

Corel CAPTURE is an enhanced screen capture module that allows for captures of the Current Window, Active Client, Full Screen, Rectangular Area, Elliptical Area or Freehand Area. Hot keys, destination, filename, type and preference settings may be defined by the user.

Corel FONT MASTER

Corel FONT MASTER provides complete TrueType font management capabilities. This utility allows the user to preview fonts, assemble font groups and install/de-install fonts on the fly.

Corel PRESENTS-Runtime Player

Corel PRESENTS-Runtime Player is a utility that plays back presentations created with the Corel PRESENTS module. Corel PRESENTS-Runtime Player is free to distribute and may be installed royalty-free on any computer.

Corel SCRIPT Editor

CorelSCRIPT is an OLE 2 enabled scripting application. Using OLE 2 automation, 3rd Party developers can open CorelDRAW 6 API's to create complementary applications for the CorelDRAW 6 suite.

Corel SCRIPT Dialog Editor

Corel SCRIPT Dialog Editor may be used to create dialog boxes for use in conjunction with Corel SCRIPT.

CorelMEMO is an OLE 2 compliant utility that may be used with CorelDRAW or Corel PRESENTS. It is accessed through the Edit menu under insert object and it allows users to attach a "sticky-type" note to their drawings or documents. These notes can be used as personal reminders or to highlight certain elements of the document, without changing the actual text or graphics involved. They contain a small graphic in one corner and may be minimized to the size of the

CorelMEMO graphic. The text and note color may be customized. **Key Common* Features** 32-bit Windows 95 Architecture Support for long file names Extensive right mouse button support Easy access to preference settings Property sheets "What's this" help Tabbed dialogs Floating or dockable toolbars Multi-threading Multi-tasking E-mail/fax enabling through MAPI/TAPI Accuracy to 0.1 of a micron

Multi-Document Interface

Open multiple documents

Customizable User Interface

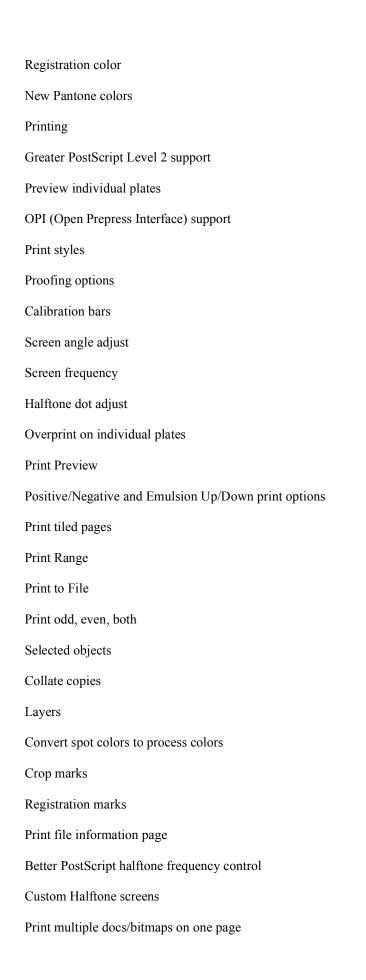
Customizable:

Toolbars

Hot keys

Status bar

Open multiple views of a document



Set bleed limit
Font downloading
Save printing styles
Print analysis
RGB output for slides
Separations
Separate imported EPS files including bitmaps inside EPS files
Improved trapping, spreading, choking
Advanced screening options for each color
Imposition
Custom imposition settings
Gutters
Margins
Business card/labels
Trifold
Bitmap and vector patterns
PANOSE font substitution
* All common features may not be available in Corel DREAM 3D

Application - CorelDRAW 6

CorelDRAW 6 Overview

CorelDRAW 6 is a vector-based drawing application with extensive text handling and precision-drawing features that make it the ideal tool for design projects that range from logos and product packaging to technical illustrations and advertisements.

The CorelDRAW 6 module includes many new features such as larger page sizes (150 feet by 150 feet or 45 meters by 45 meters); precision to 0.1 of a micron; OLE 2 support; MAPI/TAPI support for E-mail and faxing from within CorelDRAW; precision typography and new text options available from the toolbar. CorelDRAW 6 also has several exciting new tools including a polygon tool for creating symmetrical polygons and multi-sided objects, a spiral tool; a graph paper tool; as well as knife and eraser tools that slice objects into multiple pieces.

The new Distribute command, slanted guidelines and additional lenses all add to the power of CorelDRAW 6, as does the ability to open and edit any PostScript or EPS file. CorelDRAW 6 also supports preview of PostScript fill patterns.

CorelDRAW 6's text tools provide the power of a word processor or desktop publisher. The text tools give users the ability to change case, set leader tabs, range kern, text wrapping and force justify text. CorelDRAW 6's text functions also include full search and replace capabilities, a spell checker, thesaurus, grammar checker and Type Assist . The program also supports PostScript Level 2 printing options and full color separations with trapping.

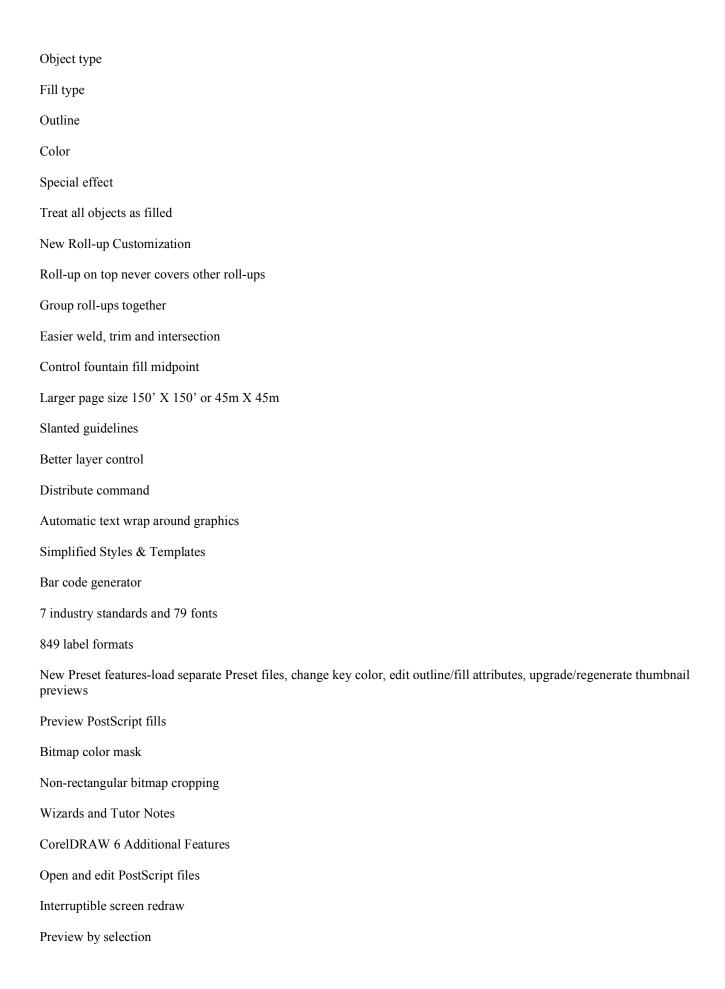
Target Market Positioning

CorelDRAW 6 is the best in 32-bit graphics! The product ushers in a new era of 32-bit applications from Corel. The new Windows 95 interface with its Tutor Notes, Wizards and on-line tutorials make CorelDRAW 6 easy to use and a must buy for beginners or casual users. In addition, the fully customizable interface, precision typography features, 32-bit architecture, accuracy to 0.1 of a micron, powerful printing options, color separation and trapping features make CorelDRAW 6 a must buy program for professionals. From logos to real-size floor plans, CorelDRAW 6 is easy enough to use by beginners, yet has the power features sought after by professionals.

CorelDRAW 6 New Feature Highlights New Tools Panning Tool Knife Tool Polygon Tool Eraser Tool Spiral Graph Paper **Angular Dimension Lines** Connector Lines Mirror editing for preset polygons New Lenses Fish Eye Wireframe Freeze Custom color map Viewpoint Objects

Select objects by touching or surrounding

Select objects by attributes



Convert EPS to editable elements
Combine several overlapping objects
Calligraphic pen
Copy or clone special effects from one object to another
Live blending along a path
Live editing
Rainbow
Along a path
Perspective
PowerLines
Envelope
Contour
Preset transformations
Fractal texture fills
Adjust space between words
Multiple columns
Flow text through document
Paragraph formatting
Tab ruler in main window
Live dimensioning lines
Application - Corel PHOTO-PAINT

Application - Corel PHOTO-PAINT

Auto reduce nodes

Corel PHOTO-PAINT 6 Overview

Corel PHOTO-PAINT 6 is a powerful paint and photo-retouching application with several features that facilitate use for beginners or professionals. The Multiple Document Interface lets users open multiple files or views of a single image and drag & drop objects from one image to another. A simplified Color Mask Roll-up allows for fading of the mask, while feathering options now include inside, outside and middle with user defined width. Masks can be painted on using grow, stroke and anti-alias tools and the combination Command Recorder/Macro Player provides the ability to record and edit any series of commands performed within Corel PHOTO-PAINT 6 and then play them back later.

In addition, the mask and object tool bars have been combined to simplify the user interface. The Object Roll-up is an enhancement of the Object/Layer Roll-up in Corel PHOTO-PAINT 5. With it, users may control the visibility and appearance properties of objects. Each object may be named and has a visibility icon beside it. Multiple objects may be

selected, aligned, grouped/ungrouped, ordered and merged. Objects saved in the .CPT format (TIFF6) may be stored with no background image, which allows for effective use in creating object libraries. Masks may be converted to objects and back again to masks.

An Image Navigator Roll-up provides the ability to work on an image in a preview of the zoomed state. The Image Navigator serves as an easy-to-view reference point when zooming and panning across an image.

The new Texture Brush tool allows users to set the grain and texture values, bleed and wetness values and color and dab variations when painting with a texture. Corel PHOTO-PAINT 6 also contains natural media brushes such as Pencil, Pen, Charcoal, Chalk and Crayon. Brushes may be customized and saved in the custom brush library that is easily accessible through the Brush Roll-up.

Corel PHOTO-PAINT 6 includes 77 different effects filters that perform image correction, noise reduction and special effects. Key filters include Terrazzo, Paint Alchemy, Tone map, Emboss, 3D stereoscopic, Canvas and Desaturate. Corel PHOTO-PAINT 6 also works with third-party plug-in filters. Other image enhancements include support for monotones, duotones, tritones and quadtones.

Corel PHOTO-PAINT 6 opens most image formats including AVI files (Video for Windows) and FLC files. AVI and FLC files may be edited frame-by-frame and saved back as a movie.

Target Market Positioning

Corel PHOTO-PAINT 6 is a powerful image editing application with professional features that are easy to use. The casual user, business user and professional artist will enjoy the simplified user interface. Users may choose from more than 77 image filters to easily produce dramatic effects with the 1000+ photos and floating objects. Simplified tools combine with high-end features so that users may grow into, and not out of, the product. Corel PHOTO-PAINT 6 images and objects may be dragged & dropped into Corel PRESENTS presentations, CorelDRAW 6 illustrations and Corel VENTURA documents.

Corel PHOTO-PAINT 6 New Feature Highlights

New Tools

Natural media brushes

Preset for natural media brushes

Crop tool

Texture Brush tool paints paper texture (formally the canvas function)

Adjust grain and Texture values of paper textures

Set Dab and Color variation for multiple dab effects (Impressionism, Pointillism, Cubism)

Set Blend and Wetness values for brushes

Filters

User defined filters

Additional plug-in filters

Zig-zag

Apply surface texture

Tinted grayscale
Stereoscopic (3D Glasses)
Water color
Command Recorder:
Tracks mouse movements and operations and converts them into a script.
Macro Player
Plays script that is created with the Command Recorder.
Unlimited file size
Undo list
Multiple object selection & grouping
Animation editing of AVI and FLC files
Image Navigator allows user to work in zoom view using Image Navigator window as a reference point
Masking Presets
Single column/row
Circle
Fixed size
Editable text
Create Object Libraries
Local Undo
Canvas applied as brush or filter
Paint Modes - Object Merge Modes applied with brushes
Grids and rulers on image window
New color matching palettes
DIC
ТОУО
DuPont
New color models
HLS
YIQ

Registration color
Corel PHOTO-PAINT 6 Additional Features
Masks
Enhanced masks:
Paint on mask
Mask mover tool
Refined masking tool fly-out to mark object
Grow & shrink - color masking
Border mask
Masking:
Defringe
Remove black matte
Remove white matte
Drag masks to new channel
Remove holes from mask
Stroke mask
Overlay mask
Feather Masks: Inside/Outside/Center
Tools
Panning tool
Measuring tool
Clone tool: Reset to origin
Improved Air Brush tool
Alpha channel easier to use
Filters
New user interface for filters
Filter entire image from partially loaded file
Deskew to fix improperly scanned images
Color Balance filter

Hue filter
Performance enhancements to filters
Grids & Rulers with snap to options
Canvases are now filter options and brushes
Save to and retrieve from checkpoint
Gamut alarm
Image conversions
Monotones
Duotones
Tritones
Color models
Edit in image's native image palette
Constrained rotation
Objects
Enhanced Object Manager Roll-up to control visibility and appearance of objects
Separate Object Picker tool
Multi-select objects
Merge objects
Feather objects: Hard/Soft Edge
Align objects
Group objects
Order objects
Convert Objects to Masks
Convert Masks to Objects
Channels Roll-up
Anti-alias text, masks, objects and fill tool
Node Edit Roll-up
Presets for Cloning brushes
Save custom brushes

Photoshop & Picture Publisher file support

Custom fills

Application - CorelDREAM 3D

CorelDREAM 3D Overview

CorelDREAM 3D is a powerful 3D modeling and rendering application that has been adapted and ported to the Windows '95 platform from the popular Ray Dream Designer program for the Macintosh and Windows. The new streamlined user interface and 32-bit architecture make CorelDREAM 3D faster and easier to use.

Illustrations that are created in CorelDREAM 3D are built and assembled from objects that populate a scene. The application includes basic objects such as sphere, cone, cube, cylinder and icosahedra. Corel has also added a large number of 3D clipart models to simplify the creation process for the user. Additional objects may be created using the Free Form Modeler and the Text tool.

To create a 3D scene, the user can shade objects with a wide range of colors and textures. Lights and cameras are positioned at various angles around the objects and the 3D scene is then rendered to a final image. Rendering is the process of capturing a view of a three-dimensional scene and saving it as a two-dimensional image. The rendered scene or objects may be merged with scanned or Photo CD images in Corel PHOTO-PAINT. Third party plug-in filters may also be applied, either in CorelDREAM 3D or in Corel PHOTO-PAINT, to further enhance the rendered image.

CorelDREAM 3D lets users save renderings in many of the popular image formats including CPT(Corel PHOTO-PAINT), BMP, TIFF, Adobe Photoshop, TGA and PCX.

Target Market Positioning

CorelDREAM 3D completes the suite of applications in the CorelDRAW 6 box by adding a whole new dimension to graphic arts. Artists will appreciate the easy process of creating special effects such as lighting, shadows, transparency and reflection, while technical illustrators will utilize CorelDREAM 3D to create realistic product mock-ups. Multimedia artists will quickly see the advantages of using CorelDREAM 3D to create 3D menus and environments for interactive multimedia applications.

CorelDREAM 3D New Feature Highlights

ce

Windows 95 user interface:

The placement of windows and tool bars make it more intuitive and easier to use

Streamlined:

Consolidated menu structure

Primitive creation tools added to tool box

Plane icon is a toolbar

Enhanced Status bar

Closer integration with CorelDRAW applications

Save as a Corel PHOTO-PAINT (CPT) file Import CMX into Modeler Corel PHOTO-PAINT 6 images may be used as backgrounds and texture maps Display background while editing New zoom options Multi-select objects and group objects with one command Over 350 new seamless shaders/textures 3D models which can be dragged and dropped into a scene Camera Setting and Camera Parameters dialogs are merged Access to 1000 fonts CorelDREAM 3D Additional Features Multiple views Grids Hot keys Objects Objects and Master Objects Rearrange objects in the Hierarchical view Master and Clone Objects 3D painting on objects: Paint just an area of an object or apply an image as a label Modeling Spline-based Scaling extrusion Lathing extrusion Cross-section extrusions Complex sweep paths Skinning Modeling Wizard Font extrusion Freeform Deformation

Beveled text
3D Dynamic Rotation
Display styles through system menu
Surface mapping
Procedural
Color
Reflection
Transparency
Refraction
Bump
Lights
Distant
Spotlight
Ambient
Procedural gels
Multiple lights
Gels: images and clipart may be used as gels over lights to create sophisticated lighting effects
Text Modeler displays font samples
Rendering
Batch Queue Rendering: allows the user to render many images at once
Render individual objects
Spot Rendering
Shading
Flat
Gouraud
Phong
Ray Trace
Shaders Browser
Alpha Channel Compositing

Anti-aliasing

Animations

Third party plug-in support

Application - Corel PRESENTS

Corel PRESENTS Overview

Corel PRESENTS is an all new presentation program with professionally designed templates, backgrounds and Wizards. With Corel PRESENTS, users have the opportunity of easily including dazzling multimedia features such as sound, video and transition effects in their presentations. The application is easy to use because of the close amalgamation of its user interface with the other CorelDRAW applications and its built-in Wizards that help guide new or occasional users through the creation of their presentation.

Corel PRESENTS ships with 50+ presentation templates, 1500+ animated actors, props and sounds, 300+ backgrounds, 1000+ photos and 260+ video clips.

The CorelCHART engine has been integrated as the native charting tool and CorelMOVE animated actors are now included in Corel PRESENTS. New actors and backgrounds may be created in other CorelDRAW 6 applications and imported into Corel PRESENTS.

sentations, or for to their scripts. ated authoring animated

Sounds
Animated actors
Video
Clipart
Photos
Fonts
Charts
Symbols
Drag and drop backgrounds and objects
Independent transitions
WYSIWYG outliner
Runtime Player
Corel PRESENTS Additional Features Powerful new presentation application
Easy to use
Wizards to guide new or casual users through the creation of a presentation
Templates with setups for backgrounds and slide layouts
90+ Transitions for objects & slides
Multiple levels of undo
Context sensitive help
Interactivity
Improved text support
Configurable Hot Keys for attributes
Keyboard access to accented characters
Range kerning & interactive kerning
Forced justification of text
Leading control
Tabs

Automatic text effects- caps, small caps, change case
Automatic hyphenation
Accented characters
Set underline distance from baseline
Hanging punctuation
Precision typographic controls
Word spacing
Letter spacing
Alignment
Preview typographical effects in Text Edit dialog
Force line break in paragraph text
Text toolbar with access to common text functions
Font
Point Size
Attributes
Justification
Bullets
On-screen annotation
Spell checker
Thesaurus
Grammar checker
Type assist
Tools
Drawing
Polygon
Chart
Shapes
Animation
Entry/Exit path-based animation

Preset animation paths
Animation-improved cel sequence
Cel Sequencer
Cel Editor
Data manager
Sound supportWAV
AVI support
Views
Slide
Sorter
Animation
Outline view
WYSIWYG or generic text outliner
Splitter window displays notes on outliner view
Speaker notes
Audience notes
Hide slide
Self-running tutorial
Create custom backgrounds
Application - Corel MOTION 3D
Corel MOTION 3D Overview

Corel MOTION 3D is a powerful application that allows users to animate 3D objects and text. It may be used in conjunction with CorelDRAW and Corel PRESENTS to add another dimension to clipart or enliven a presentation. Corel MOTION 3D includes a variety of backdrops for animations. Users may also create bitmaps for backgrounds with their favorite Photo CD-ROMor adjust the settings for the atmosphere, backdrop and sky.

Corel MOTION 3D includes built-in camera and lighting effects to automatically animate the text or 3D objects in the scene. In addition, more than 25 special effects such as Blush, Fade or Rainbow may be applied to change the object's appearance. Users may also adjust the glow, reflectiveness, transparency, metallicity or diffuse shading to alter the surface look of their 3D object or text.

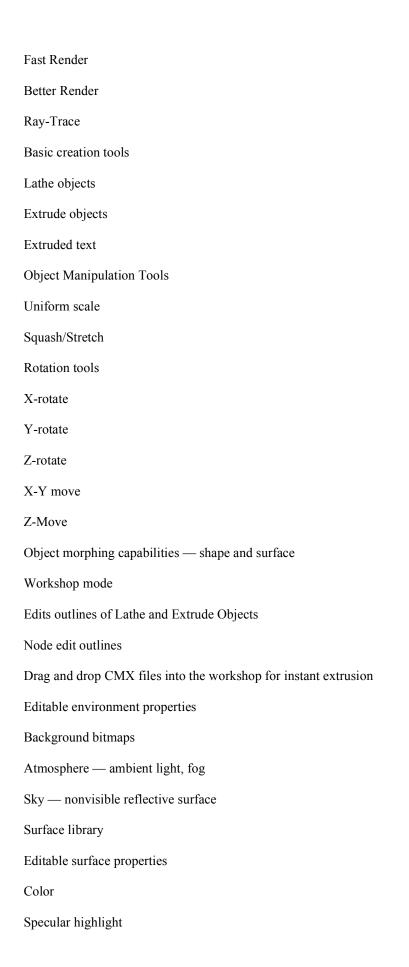
Target Market Positioning

Complex path animation

Corel MOTION 3D is a powerful, yet easy-to-use application that will introduce users to the world of animation. This module is targeted at users who are curious about animation and want to explore their creativity in a third dimension. Corel MOTION 3D provides the tools that make it easy for beginners to add flying logos and animated clipart to their presentations, but it also provides the instruments necessary for professional users to create outstanding 3D archetypes.

Corel MOTION 3D Feature Highlights

Integration with CorelDRAW applications
Import CMX files into workshop for instant extrusion
Use Corel PHOTO-PAINT images as backgrounds
Access to 1000 fonts
Views
Side, top and front views aid in object placement
Custom arrangements may be saved
Navigation controls
Pan, Zoom in, Zoom out
Camera controls:
Pan
Move In
Zoom
Rotate
Tilt
Animation controls
Timelines dialog to control and adjust the timing of the animation
Create, delete or reposition event marks
Set Keyframe
Create hierarchies
Punch In/Punch Out control — renders portions of the animation
Preview animation to screen before rendering
Rendering Modes
Bounding box
Wireframe



Metallicity
Reflectiveness
Shininess
Glow
Diffuse shading
Transparency
Create new surfaces
Light creation tool
Add additional lights to the scene
Two light types: Point light and Spotlight
Adjustable light properties
Color
Intensity
Spotlight Angle
Spotlight Focus
Movie creation
AVI or FLI
Compressed or uncompressed
Creates single frame or full animation preview
Other Features
Multiple Undo — user defines the number of levels
Import DXF
Beveled text
Built-in camera and lighting effects
Props — animated clipart
Anti-aliasing

Corel OCR-TRACE Features

New Outline & Centerline algorithms

New Effects
Line art 32 layers
Clipper
Clipper 3D
New Noise filters
Enhanced Wood Cut with more controls
Enhanced OCR features
OCR Page analysis to separate text from graphics
OCR has an improved spell checker
Wizards to walk the user through tracing an image
Easy preset settings
Simple bitmap retouching
Pen
Eraser
Zooming
Eye drop
Flood fill
Vector Editing
Bezier reshaping
Color change
Selection cut, copy, paste
Color Trapping control
Macro recording
Multi-threaded tracing
Layers
Separation
Wireframe control
Visibility control-show by layer
Preview inside a list box

Templates Export - EPS, TIF, PCX Automatic block generation User may alter block order and select or reshape the blocks to be processed Table recognition Page orientation and rotation of page Read Dot-matrix and Fax documents Corel Multimedia Manager Features Replaces Mosaic Drive and Album windows Drag & drop from drive window to album window for quick and easy album creation Archive albums to share files with others Thumbnail and List View of albums Four thumbnail sizes Supports more file formats: Image CPT, TIF, BMP, PCX, TGA, PCD, JPG, JIF, JTF, CMP, SCT, GIF, CCH, CDR, CMX, CDT, PAT, EPS, AI, PS, WMF, CGM, DXF, GEM, PLT, PIF, PIC, PCT, WPG Sounds WAV, MIDI, AIF, VOC, SVX, SND Video & Animation (for Windows only) SHW, AVI, FLI, FLC, MPG, PCS, MWF, MOV, PCT **Fonts** TrueType and Type 1 Text TXT, CSV, DOC, SAM, RTF, WP, WS

Sort files by: name, size, date, type

XLS, WKS, MLB, EXE, BAK

Other formats

View file properties including: filename, description, link data type, keywords, notes, thumbnail characteristics

Search for files: keyword, name, description and logical operators

Image Viewing and Editing with Mini-Editors or native applications

Copy to the clipboard or drag & drop

Context sensitive Help

Scan from within Corel Multimedia Manager

View video by double clicking on icon

Double click on sound icon to access user's associated sound-editing application

Simple slide show capabilities

Print files from the Corel Multimedia Manager - full size or thumbnails (user defines number of thumbnails per page and other options)